

DATE:

CHECKED:

## HRL-0300-1 HEATLESS DESICCANT AIR DRYER GENERAL ARRANGEMENT

AT20-1450

GENERAL ARRANGEMENT

DRAWING NO. 4 TO 2 1 1 TO 2

SHEET: 1 OF 2

REV.

TOLERANCES UNLESS OTHERWISE SPECIFIED:

FRACTIONS =± 1/4 "

ANGLES =  $\pm$  3° INCHES =  $\pm$  1/2 "

FINISH = 250

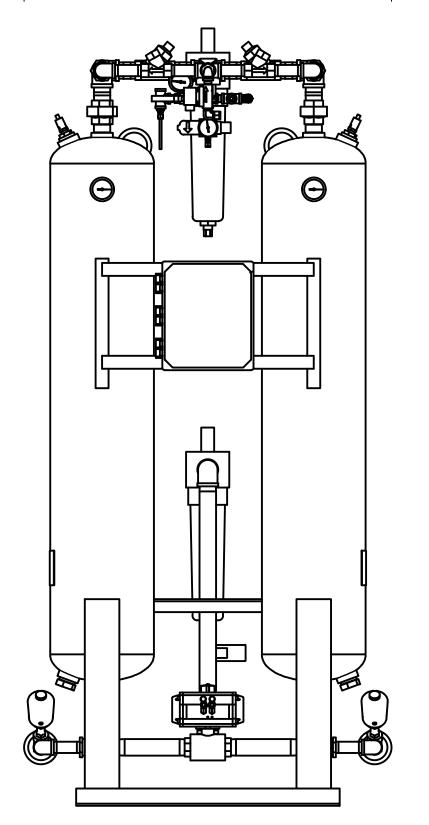
THE SPECIFICATIONS AND DRAWINGS DISCLOSED HEREIN ARE THE SOLE PROPERTY OF ALTEC AIR, AND SHALL NOT BE COPIED OR USED AS THE BASIS FOR SALE OR MANUFACTURE WITHOUT EXPRESS WRITTEN PERMISSION.

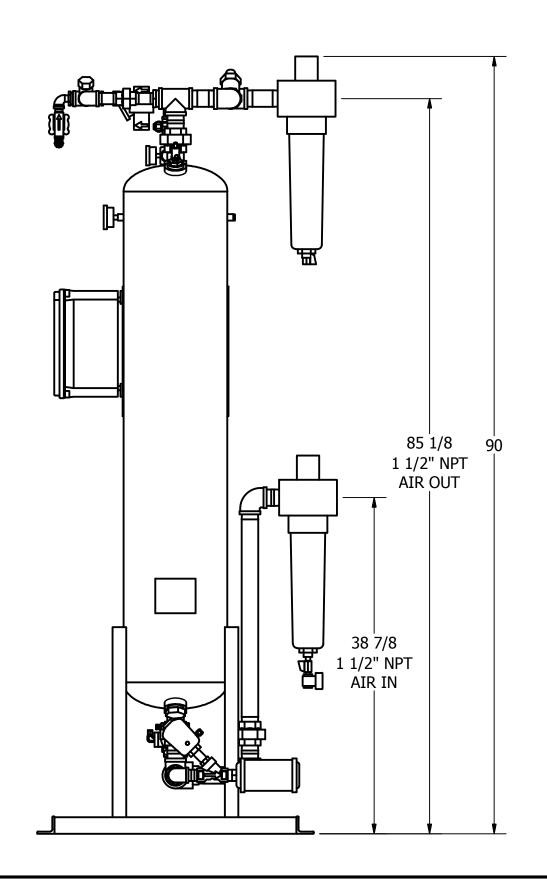
REVISION LOG

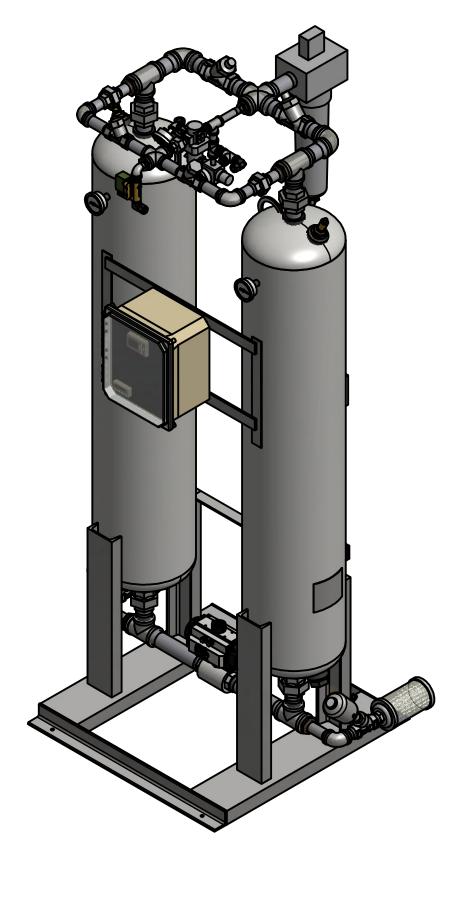
		112.1010.11 200		
EV.	ECO.	DESCRIPTION	DATE	APPROVED
٨				

33 34 5/8 30 32 34 5/8 7/P. 3 24 1/2 42 1/2

SCALE: N/A







PRELIMINARY



DATE:

CHECKED:

## HRL-0300-1 HEATLESS DESICCANT AIR DRYER **GENERAL ARRANGEMENT**

SHEET: 2 OF 2

DRAWING NO. REV. AT20-1450

**TOLERANCES UNLESS** OTHERWISE SPECIFIED:

FRACTIONS =± 1/4 " ANGLES  $=\pm$  3°

> INCHES = $\pm$  1/2 " FINISH = 250

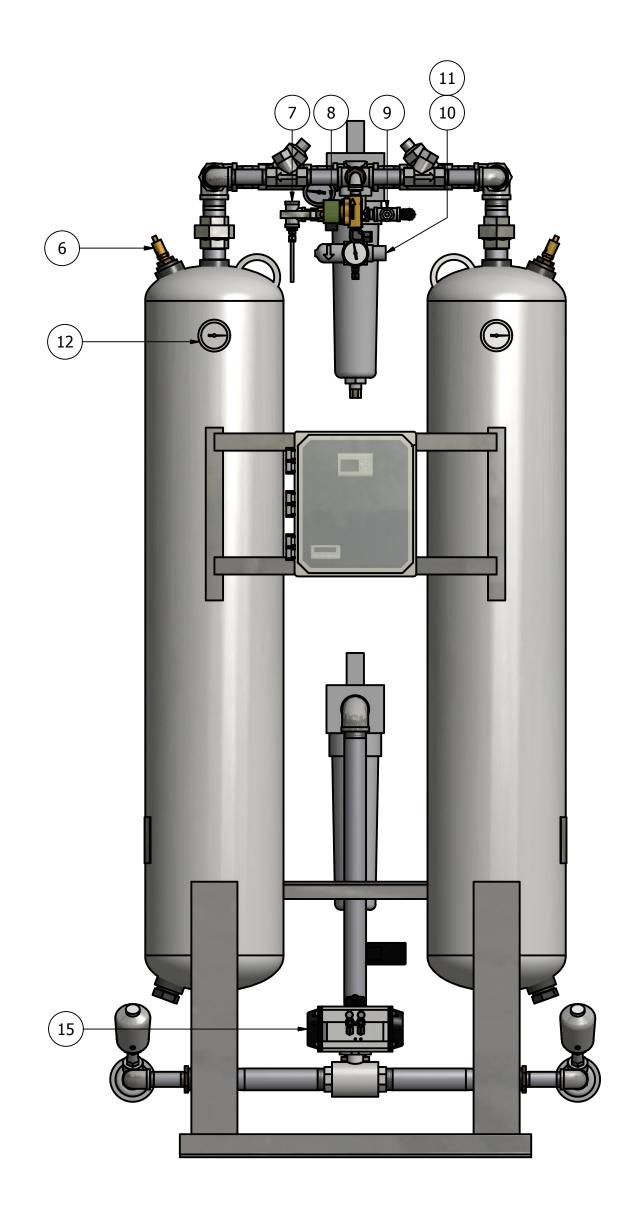
THE SPECIFICATIONS AND DRAWINGS DISCLOSED HEREIN ARE THE SOLE PROPERTY OF ALTEC AIR, AND SHALL NOT BE COPIED OR USED AS THE BASIS FOR SALE OR MANUFACTURE WITHOUT EXPRESS WRITTEN PERMISSION.

**REVISION LOG** 

DESCRIPTION REV. ECO. APPROVED DATE Α

1 2 3 4 5
16

SCALE: N/A



PARTS LIST					
QTY	DESCRIPTION				
2	CHECK VALVE, PURGE				
1	PRESSURE REGULATOR, PURGE				
1	PRESSURE GAUGE, PURGE				
2	CHECK VALVE, OUTLET				
1	PARTICULATE AFTER-FILTER				
2	RELIEF VALVE, TANK				
1	DEW POINT MONITOR (OPTIONAL)				
1	SOLENOID VALVE, REPRESS				
1	MOISTURE INDICATOR				
1	PRESSURE REGULATOR, CONTROL				
1	PRESSURE GAUGE, CONTROL				
2	PRESSURE GAUGE, TANK				
1	COALESCER PRE-FILTER				
1	TIMED DRAIN				
1	3 WAY BALL VALVE, INLET				
2	ANGLE BODY VALVE, EXHAUST				
2	MUFFLER, EXHAUST				
330 LBS	DESICCANT				
	2 1 1 2 1 2 1 1 1 1 2 1 1 1 1 2 2 1				

## PRELIMINARY